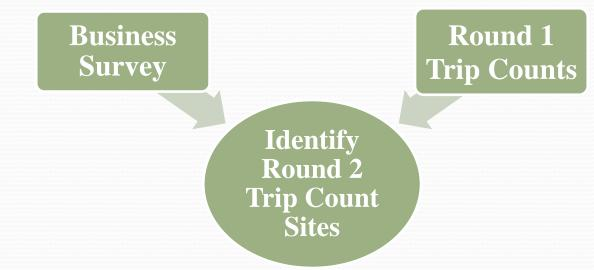
### SCAQMD High Cube Warehouse Truck Trip Study Working Group Meeting June 13, 2013

# Introduction



• Results presented today are preliminary

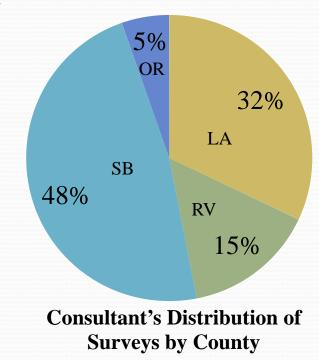
• Information provided is current snapshot and does not represent final recommendations

## High Cube Warehouse Key Criteria

- >200,000 sf
- >1:10,000 dock door ratio
- Ceiling height >24 feet
- Used primarily to distribute goods
- High level of automation

# Business Survey Methodology

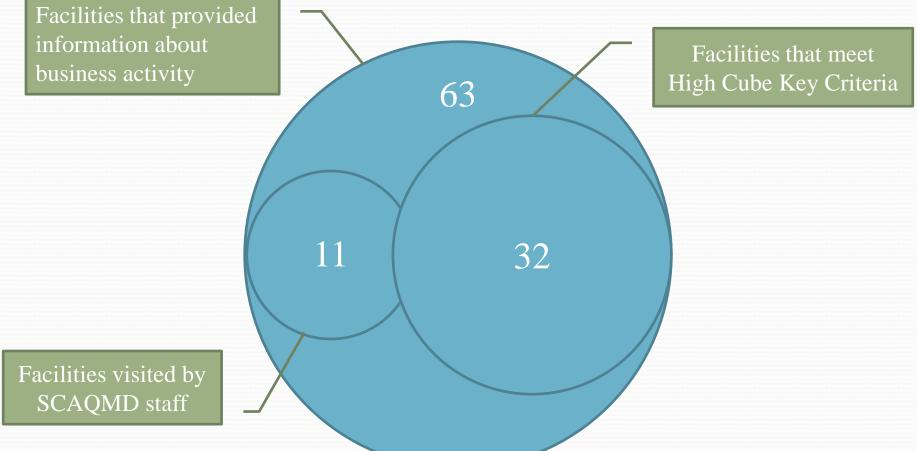
- List of facilities prepared by consultant
  - Used existing business contact list and literature review
  - Confirmed all facility info via phone
- Survey sent by consultant to ~400 facilities
  - Outreach to NAIOP and IWLA
- 250 follow up phone calls by consultant after survey distributed



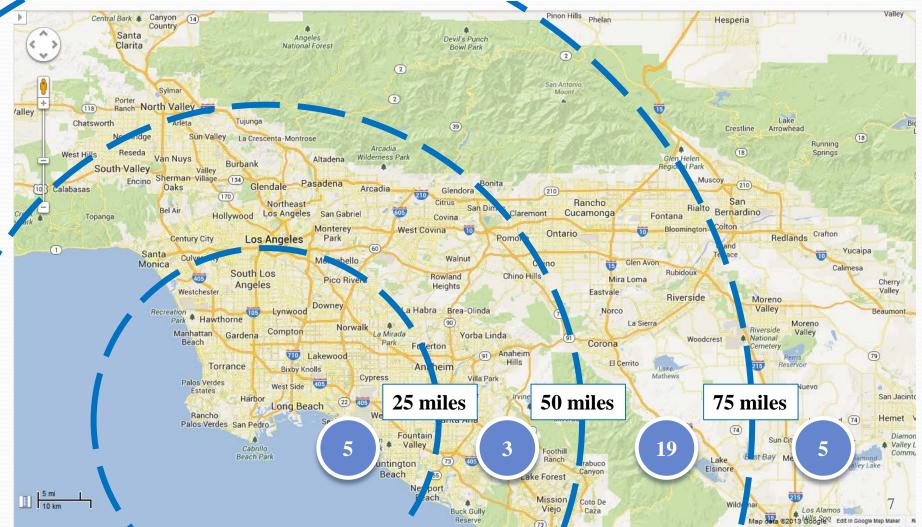
# Distribution of Survey Results

- Request from Working Group Members for Survey data
- Cover letter with survey included confidentiality statement
- Key issues
  - Confidentiality
  - Anonymity
- We will contact each business to ask for permission to release anonymous data

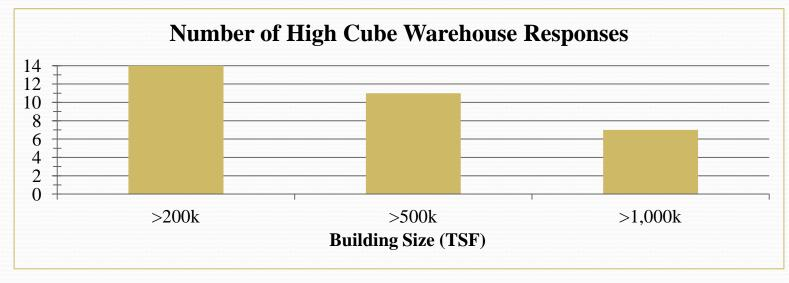
# Preliminary Survey Results



### **Responding Facility Locations**



# Preliminary Survey Results

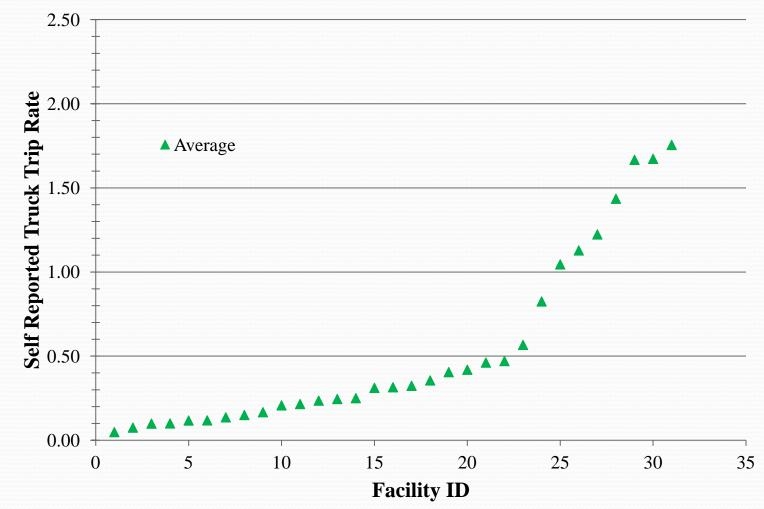


• Survey asked for number of trucks entering gates

- Typical day
- Peak season

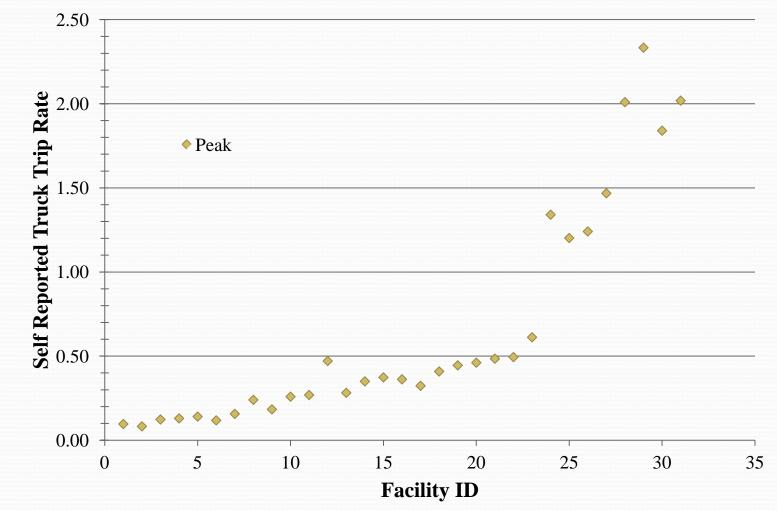
### Survey Results

#### Average Daily Truck Trip Rate



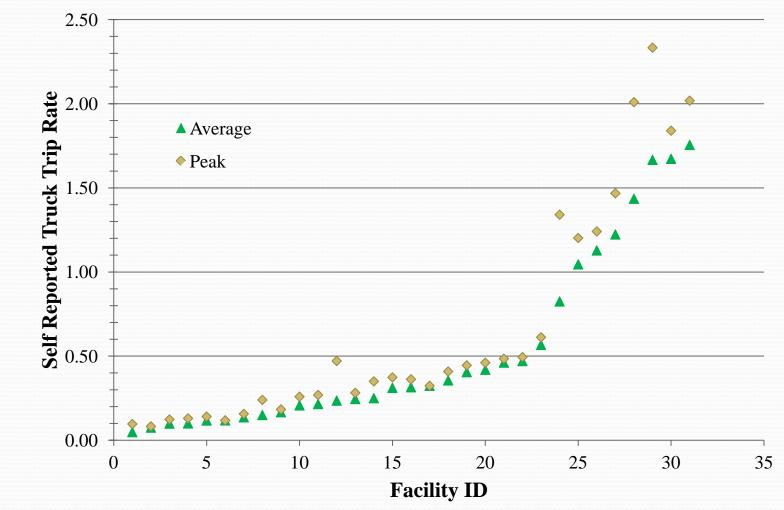
### Survey Results

#### Peak Daily Truck Trip Rate



### **Survey Results**

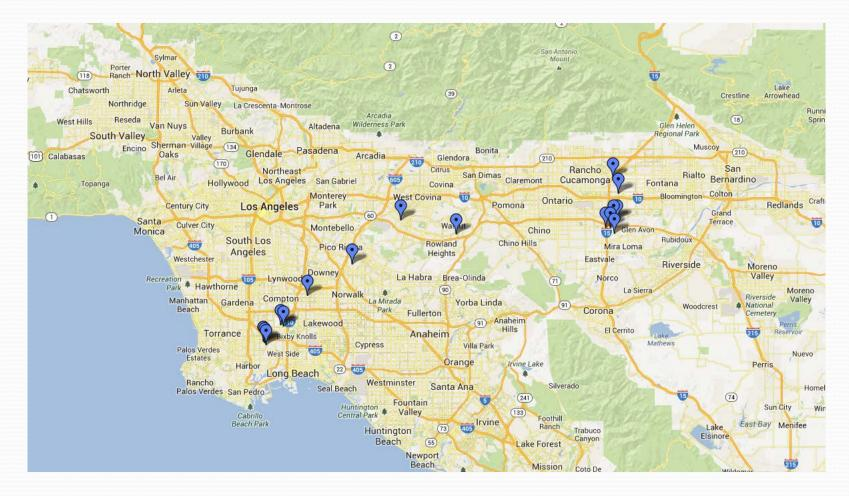
#### Peak and Average Daily Truck Trip Rate



# Trip Count Methodology

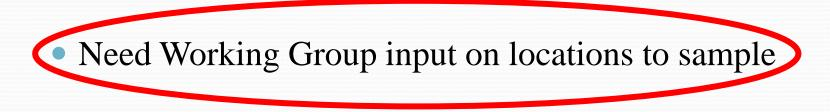
- Consultant identified ~50 potential sites for Round 1
  - SCAQMD staff excluded some sites based on High Cube Key Criteria
  - Out of 30 remaining potential sites, consultant approved trip counts at 17 facilities who granted site access
- Truck entrances sampled over 24 hour period
  - All counts on Tue, Wed., or Thur. in mid-January 2013
- QA/QC still underway

### **Trip Count Locations**



## Round 2 Trip Counts

- Round 2 trip counts targeted for July-August period
- Approximately 30 to 35 locations



# Next Steps

- Would like Working Group feedback on potential Round 2 trip count locations by July 5
- Communicate with businesses regarding release of survey data
  - Release permissible data to working group
- Begin statistical analysis of survey data
  - Consultant to provide statistical analysis
    - Dr. Russell and Dr. Boriboonsomsin (UC Riverside)
- Next proposed meeting time July 18, 10 am